### **Tradition Series**

# Alora 1,956 sq. ft.

### **PebbleCreek**



Exterior Design A



Exterior Design C



Exterior Design D



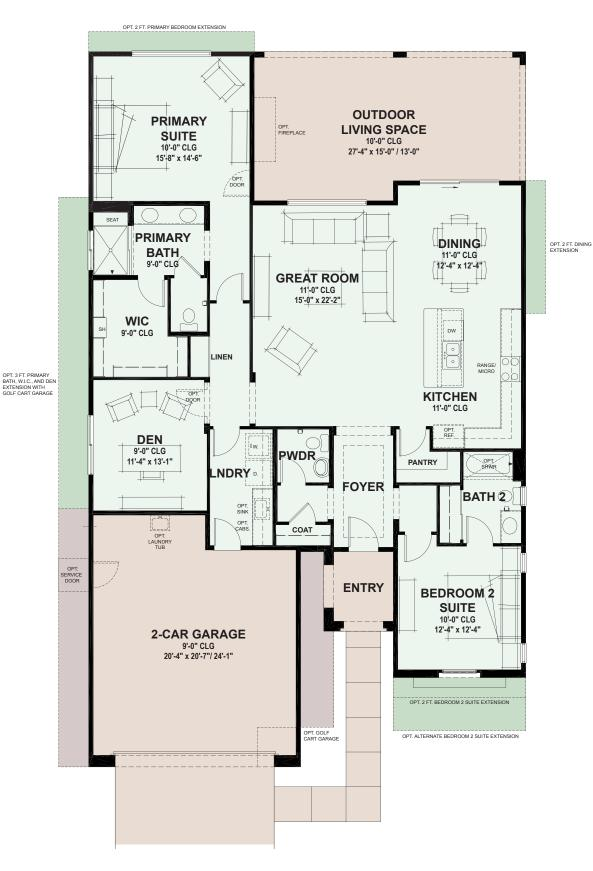
Exterior Design E



### **Tradition Series**

# Alora 1,956 sq. ft.

#### **PebbleCreek**



- 2 Bedroom Suites, 2 Baths
- Powder Room
- Great Room
- Large Kitchen Island
- Walk-In Pantry
- Dining Area
- Spacious Den
- Generous Walk-In Closet in Primary Suite
- Large Laundry Room
- 9', 10' & 11' Ceiling Heights
- Deep 2-Car Garage
- Optional Golf Cart Garage
- 362 sq. ft. of Covered Outdoor Living Space
- Built with the modified 2x6 BASF HP+TM Wall System

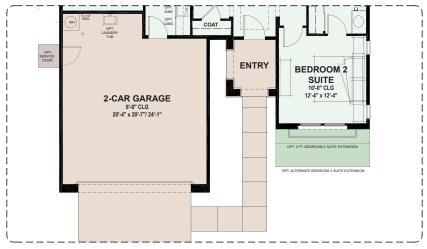


### **PebbleCreek**

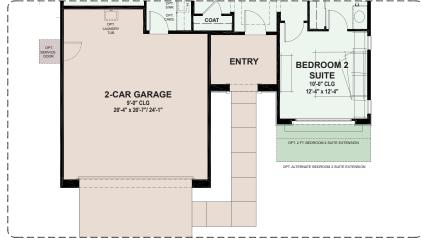
At PebbleCreek, you can personalize your home with a variety of options and features.



Opt. Alternate Bedroom 2 Suite



Elevation C



Elevation D

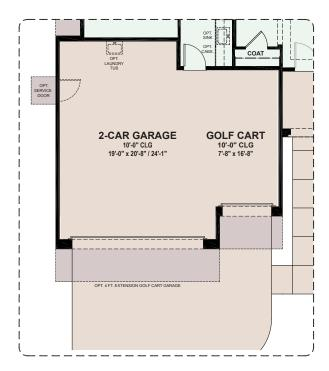
## Alora 1,956 sq. ft.

#### **PebbleCreek**

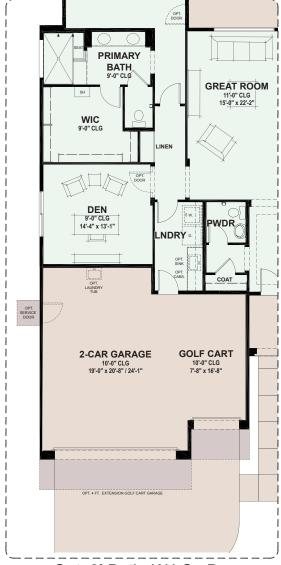
At PebbleCreek, you can personalize your home with a variety of options and features.



Exterior Design E with Golf Cart Garage Option



Opt. Golf Cart Garage



Opt. 3' Bath, W.I.C., Den Extension With Golf Cart Garage

Due to the variety of options allowing you to personalize your home, there may be some options which cannot be combined due to structural limitations. Please check with your New Home or Design Consultant.

All information is subject to change without notice. We reserve the right to discontinue or change specifications at any time. Promotional materials may show features, options, upgrades or improvements that are only available at an additional cost and that are not included unless specifically provided for in the purchase contract. All dimensions and measurements, including without limitation square footages, ceiling heights and window sizes, styles and locations, are approximate and may vary per elevation and floorplan. Measurements in model homes may vary slightly without incurring any obligation or liability. Actual lot sizes and home measurements will vary. Lot size and actual position of the home on the lot will be determined by the site plan and final plot plan based upon the particular home and lot selected. Interior and/or exterior photos or illustrations of models may have been taken at other Robson Resort Communities®, are artist's conceptions and are not intended to show specific detail for homes at any particular Robson Resort Community™. Many options are available and will vary per floorplan. Due to the variety of options allowing you to personalize your home, there may be some options which cannot be combined due to structural limitations. Please check with your New Home or Design Consultant. Elevation appearance will change with the addition of a guest suite, separate casita, golf cart garage, 2nd story, bay windows or any other applicable structural option/upgrade. Check with your New Home Consultant. The housing at any Robson Resort Community™ is intended for occupancy by at least one person 55 years of age or older per dwelling unit although the occupants of a limited number of dwelling units may be younger. One person must be at least 40 years of age in each unit. No one in permanent residence under 19 years of age. Homes are offered and sold by PebbleCreek Properties Limited Partnership, owner/agent. PebbleCreek Construction Company, general contractor, ROC 190149. No offer for sale or lease